

Adani Public School, Mundra

# Rise & Shine

#### Pre-primary Newsletter | April 11 to 23, 2022



#### **World Earth Day Celebration**

On the occasion of World Earth Day, 'Rise and Shine' the pre-primary section, arranged 'Poster Making' competition for all the staff members of Adani Public School, Mundra. Many teachers participated in the competition and the best posters were also awarded by the Principal.



Ms. Aaysabanu Ansari



Mr. Hitesh Thacker



Ms. Sanchita Agarwal




Ms. Ahilandeswari M.

#### **World Earth Day Celebration**



Ms. Atashi Barua



Ms. Akanksha Yadav



Ms. Sneha Khambhaliya



Ms. Meeta Navani



Ms. Srabani Bose

#### **World Earth Day Celebration**

Under the guidance of Ms. Payal Parmar, many students from Primary and Secondary sections also prepared posters and shared their thoughts with the toddlers.



#### **Potter Visit**















#### LANGUAGE SKILL

#### **Introduction of Letter Aa**

This week the Nursery kids were introduced to the letter A a with the help of real objects, flash cards and PPT. They were also taught the phonic sound of the letter A. They were given a picture of an apple to colour with crayons. The children enjoyed the activity and co operated with us well.



#### **NUMBER READINESS**

#### **Introduction of Number 1**

This week the Nursery kids were introduced to the first number '1' with the help of some real objects and a PPT. They were also asked to stack the blocks by finding out number 1. The children enjoyed the activity and cooperated well.



#### Glimpses of the Week Emotions





























#### **Stacking the Rings**

















#### **Threading the Beads**













#### **Transport Drive**



#### Hand-printed Tree















#### **Special Day- World Earth Day**











शिक्षिका द्वारा इस सप्ताह कक्षा में विद्यार्थियों को चलचित्र केमाध्यम से शेर और चूहे की कहानी दिखाई गई | विद्यार्थियों ने बडे उत्साह के साथ इस कहानी को सुना व चलचित्र को उत्साहपूर्वक देखा |











#### LANGUAGE SKILLS

#### Introduction of Letter 'A a'

This week our Jr.KG students learned about the letter 'A a' and its phonic sound. The teacher first explained the formation on the black board and then asked the students to write it down on their slates. The children wrote the alphabet on their slates with the help of their teachers. All the kids enjoyed the activity and also discussed with their teachers things related to the letter 'A'.









#### CONCEPT

#### **Introduction of Seasons**

During this week Jr. KG kids learned a new concept called "Seasons". First, the teacher showed the children videos related to the seasons. The teachers explained about different seasons like summer, monsoon and winter and about the sun too. She showed a PPT related to the seasons and also discussed the dress, fruits and things to be done in the particular seasons. All the students enjoyed the session.









#### **Toddlers Dictionary**

Seasons	Monsoon	Sun
Wind	Weather	Summer
Winter	Thirsty	Spring

















#### **SPECIAL DAY**

#### **World Earth Day**

This week our tiny tots of Jr. KG celebrated 'World Earth Day' with their teachers on 22nd April. On this day the teacher first explained about the Earth and its importance, and then showed a video related to it. The kids also did a colouring activity related to the Earth Day. The kids enjoyed colouring and also promised to save the earth.
















#### **Cloud Making**

















#### A Session with a Nutritionist

On 23<sup>rd</sup> April, 2022, we invited Dr. Priti Hathi to guide our Jr. KG students about 'Healthy Food Habits'. She guided the students regarding the food that is good for their health and advised them on what they should take in their daily diet. All the students actively participated in the session .



#### A Session with a Nutritionist







### हिन्दी

### कहानी : 'बबल्स ईमानदार है'

विद्यार्थियों को कक्षा में शिक्षिका द्वारा पपेट (मुलायम खिलौने) के माध्यम से बच्चों को बबल्स की कहानी सुनाई गई | विद्यार्थियों ने बडे उत्साह के साथ इस कहानी को सुना व सभी प्रश्नों के जवाब भी दिये |





#### LANGUAGE SKILL

#### Introduction of "C" in Power sheet

During this week as a part of language skill we started with power sheet class extension book work. In which first the teacher taught them the sound of "C" with the help of phonics. Children read and then wrote the same in their books.







#### **Toddler's Dictionary**

Root	Non-living	Photosynthesis
Kingdom	One	Plant
Living	Two	Stem


#### Матн

#### Introduction of "Zero"

This week in number readiness, first the teacher gave a recapitulation of rote counting from **1 to 50.** Then she taught them the concept of **"Zero"** and revised the same concept with backward counting. Children counted the numbers orally and wrote the same in their respective power sheet class book. They wrote numbers zero to two on the floor with the help of Pegboard activity.







#### CONCEPT

#### Introduction of Living Kingdom

This week we started our first theme of the month **"Living Kingdom"**. In which the teacher introduced different types of plants. She informed children that plants are divided into different parts and explained them four basic parts of a plant – root, stem, leaf and flower. She explained that plants are living things; they also grow and prepare their own food with the help of air, water and sunlight; and the process of preparing food is called Photosynthesis. The teacher displayed them different PPTs and videos to clear the concept.



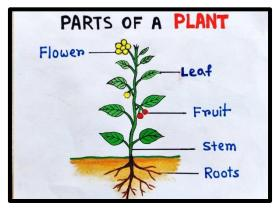




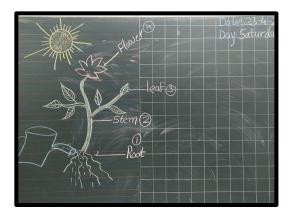
















#### World Earth Day Activity















#### **Birthday Celebration**



#### **Ram Navami Celebration**















#### **Colour Wheel Activity**



















### हिन्दी

### 'क' वर्ण का परिचय

विद्यार्थियों को कक्षा में शिक्षिका द्वारा 'क' वर्ण का परिचय दिया गया | जिसके अन्तर्गत 'क' वर्ण की कहानी (कौआ और कबूतर) को चलचित्र के माध्यम से दिखाया गया तथा 'क' वर्ण से शुरू होने वाले कई प्रकार के शब्दों का परिचय दिया जैसे – 'क' से कबूतर, कछुआ, कमल, कागज, कलम आदि | तथा कार्यकलाप केअन्तर्गत कछुए के चित्र में रंग भरने को कहा गया | विद्यार्थियों ने बडे उत्साह के साथ इस कहानी को देखा व कार्यकलाप को पूरा किया |





# Thank you

Parents are most cordially invited to share their talents among students. Kindly contact the Coordinator for the same.

Coordinator: Hiral Shah (99789 02808)