

# Rise & Shine

Pre-primary Newsletter | November 15 to 18, 2021



### **LANGUAGE SKILL**

#### Introduction of Letter "R r"

This week we introduced the letter "R r" to the Nursery kids. First, we taught them the pronunciation with the help of a phonetic rhyme. We showed them various real objects and flash cards with the names starting with this letter. We also taught them to write uppercase and lowercase letter 'R' with the help of two fingers. Additionally, we did an activity of making drawing of Rain in the shape of the letter 'R'. They enjoyed doing the activity.

























#### **N**UMBER **R**EADINESS

#### **Pattern**

In mathematics, we taught a pattern to our toddlers. We explained how to draw the pattern. Children were asked to draw the pattern in their textbook. They enthusiastically completed their work.



















#### CONCEPT

#### **Lobster and Crab**

This week, we taught the children about Lobster and Crab. We explained them the function and different body parts of a lobster and a crab. The concept was made easy with the help of a PPT and some videos. The children enjoyed the session and co-operated well with their parents and teachers.













**Toddler's Dictionary** 

Seahorse	Jellyfish	Octopus
Crab	Lobster	Purple
Transparent	Reindeer	Tentacles

### Lobster













### **Jellyfish**























### **Purple Colour Day Celebration**





























### हिन्दी

### 'ठ' वर्ण की गतिविधि

विद्यार्थियों को कक्षा में 'ठ' से ठप्पा की गतिविधि शिक्षिका द्वारा करवाई गई। जिसके अन्तर्गत विद्यार्थियों ने अलग — अलग रंगों का प्रयोग कर अपनी ऊँगलियों के माध्यम से इस गतिविधि को पुरे उत्साह के साथ किया।

























### LANGUAGE SKILLS


#### **Complete the Missing Sounds**


In this week we did one new activity called 'complete the missing words' with our Jr. KG kids. First the teacher read and explained the words and pictures given in the page. After completing the reader page, the teacher asked the students to listen to the phonic sound of the words and write it down on the page. All the children enjoyed the activity and with the help of their teacher they completed all the spellings given in the page.


































#### **CONCEPT**

#### Legs, Unicycle, Bicycle, Motorbike And Scooter

In this week we taught new concept of the Legs, Unicycle, Bicycle, Motorbike and Scooter to our tiny tots. With the help of a ppt and videos, the teacher explained the Jr. KG kids about the different kinds of transport and the rules one should follow while walking or driving on the road. Our tiny tots enjoyed the ppt and also discussed about their vehicles and specification about the vehicles like wheels, brakes, helmets etc.







#### **Toddlers Dictionary**

Bicycle	Motorbike	Pedestrian
Unicycle	License	Brakes
Scooter	Mechanic	Helmet
































### **Biscuit Traffic Activity**




































#### **NUMBER READINESS**

#### **Ascending Order**

This week in number readiness, the teacher revised the concept called Ascending Order. With the help of a slate, first, the teacher revised the concept and after revising gave one activity page to complete. Our tiny tots actively engaged themselves in the activity. They completed the worksheet without any help from the teacher or parents. All the kids enjoyed the activity and also happily participated in giving answers to their teacher while revising the concept.















#### **Ancient Wooden Wheel**




































### **Size Fun Activity with Dough**

































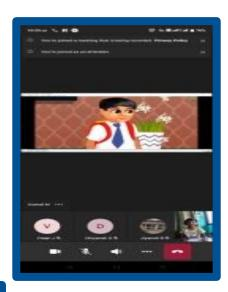


### हिन्दी

### कहानी

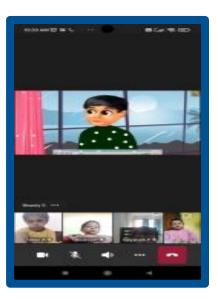
विद्यार्थियों को कक्षा में शिक्षिका द्वारा कहानी को चलचित्र के माध्यम से दिखाया गया। जिसके अन्तर्गत विद्यार्थियों को पौष्टिक आहार की जानकारी दी गई। इस कहानी को विद्यार्थियों ने बड़े उत्साह के साथ देखा व सुना, एवम् बच्चों व शिक्षिका ने पौष्टिक आहार के विषय मे आपस मे वार्तालाप भी किया।












#### LANGUAGE SKILL

#### Syllable Counting (Ocean Syllable)

We did the recapitulation of syllable counting with the help of clapping and using the words which are familiar to the kids, like their own names and marine creatures from the theme of the month; for example- Crab, lobster, Octopus, Seahorse, Whale, Shark and other. They have also learned new words from the reader of this month which helped in improving their reading skill.












#### **Toddler's Dictionary**

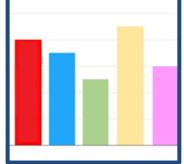
very	deep	clear
happy	beautiful	little
huge	around	near

#### **M**ATH

#### **Introduction to Graph**

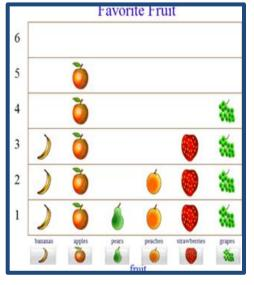
This week we introduced the children to a new concept of Graph with an interesting activity. In their online class, we did an activity called 'My Favorite Food', in which one by one each student participated and selected their favorite food which helped the teacher to know the favorite food of the class. She made the graph of it and showed to the children. She also explained the page related to graph in their home extension .












#### CONCEPT

As per our theme of the month "Life in & around the Water", we explored another marine creatures like starfish and jellyfish. We informed the kids that the starfish can only walk and crawl in the ocean or around the seashore and the jellyfish can just move upwards in the water. The kids also learned about the mammals who live in water and look like fish such as whales and dolphins. They were also informed about sharks who are the fastest swimmers and dangerous at times.













**Tooth Brush Painting** 




















### **Tooth Brush Painting**




















### **Tooth Brush Painting**



















### **Tooth Brush Painting**















### हिन्दी

### 'ऋ (ू)' की मात्रा वाले शब्द

विद्यार्थियों को शिक्षिका द्वारा इस सप्ताह कक्षा में 'ऋ' की मात्रा वाले शब्दों को पी.पी.टी के द्वारा बताया गया | जिसके अन्तर्गत दो और तीन अक्षरों वाले शब्द जैसे गृह, मृग, वृषभ, पृथक, अमृत आदि शब्दों की जानकारी दी गई | एवम् विद्यार्थियों ने शब्दों का लिखित व मौखिक अभ्यास किया |






























# Thank you

Parents are most cordially invited to share their talents among students. Kindly contact the Coordinator for the same.

Contact: Kamran Khavra 9879600030