

Adani Public School, Mundra

Rise & Shine

Pre-primary Newsletter | August 16 to 19, 2021








LANGUAGE SKILL

Writing letters from A to I

In this week our Nursery kids enjoyed writing alphabets from 'A' to 'I'. Under this concept the teachers discussed and revised the phonics sounds of the letters 'A' to 'I' and told them to write them down. All the children enjoyed writing letters.



NUMBER READINESS

Introduction of Number 4

This week, in mathematics class, our little toddlers were introduced to number "4" with the help of some objects, PPT and Rhymes. We asked them to randomly collect four objects from their household to connect them with the concept. They enjoyed doing the activity and learnt the concept well.



CONCEPT

Introduction of Fruits

This week, we introduced some fruits to our toddlers. We briefed them about how fruits are grown. We also told them how a fruit looks like from inside and outside. We also showed them the seeds of fruits. For identification of different fruits, we did an activity to make different fruit shapes with clay. The concept was made easy with the help of a PPT and some videos. The children enjoyed the session and co-operated with their parents and teachers.



Toddler's Dictionary

Cauliflower	Peas	French beans
Cabbage	Fenugreek	Chilly
Spinach	Coriander	Pod

Fruit Shapes













Peas in the Pod



Peas in the Pod





हिन्दी

'छ' वर्ण का परिचय

शिक्षिका द्वारा विद्यार्थियों को कक्षा में 'छ' से छतरी की कहानी को चलचित्र के माध्यम से दिखाया गया। एवम् 'छ' वर्ण का मौखिक अभ्यास करवाया गया जिसके अन्तर्गत छ वर्ण से सम्बंधित कई प्रकार के शब्द जैसे — छतरी, छत्ता, छत आदि शब्दों की जानकारी दी गई | विद्यार्थियों ने वर्णों की पहचान की तथा 'पानी बरसा छम छम' कविता का गायन किया |



READING SKILLS

Reader: Fuzzy Wuzzy Caterpillar

Reading stories is the best way to enhance the imagination of a child. This week during reading time students of Jr.KG enjoyed reading the book 'Fuzzy Wuzzy Caterpillar'. With the help of the pictures in their reader book. They found new words and also underlined them with their teachers.
























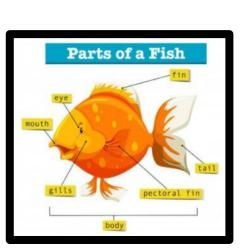


CONCEPT

Fish as Pets

In this week we taught to our students about different kinds of fishes. With the help of a video and a ppt we explained about the different kind of fishes which are eaten by the people and also told the children about the fishes which can be kept as a pet in the house. We showed them through the pictures and the videos related to the concept and also explained the parts of the fish. Our tiny tots enjoyed the ppt and also told about the fishes they have seen.







Toddlers Dictionary

Fins	MuireupA	Gills
Tuna Fish	Goldfish	Shoals
Bombay duck	Scaly	Scales















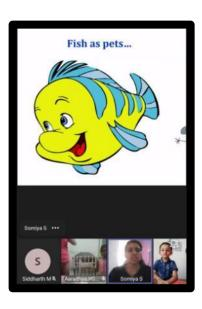





















NUMBER READINESS


What comes before?


This week in number readiness, the teacher introduced an activity called "What comes before?". With the help of the I-kan Box and slate, the teacher explained the concept of 'before numbers'. After understanding the concept properly, our tiny tots also solved a worksheet related to it and remained actively engaged in the class.

































Rakhi Celebration
















































Activity- 2D and 3D Shapes




































हिन्दी

'न' वर्ण का परिचय

शिक्षिका द्वारा विद्यार्थियों को कक्षा में 'न' वर्ण का परिचय पी.पी.टी. के माध्यम से करवाया गया जिसके अन्तर्गत 'न' वर्ण से सम्बंधित कई प्रकार केशब्द जैसे — नाव, नल, नाक,नदी, नींबू ,नमक, नानी, नाशपाती आदि शब्दों की जानकारी दी गई | विद्यार्थियों ने वर्णों की पहचान की तथा लिखित व मौखिक अभ्यास किया एवम् शिक्षिका द्वारा कार्यकलाप के अन्तर्गत कागज के माध्यम से 'न से नाव' बनवाई गई |
























LANGUAGE SKILL

Rhyming Words

Reading is the most important part of the language skill. To enhance the students' language skill we did an activity in their class work book. They did the rhyme time page, in which they had few pictures and few words. They had to identify the picture and name it and find out the rhyming words of the picture word. All the students completed the activity in the class only. The teacher provided the needful guidance.





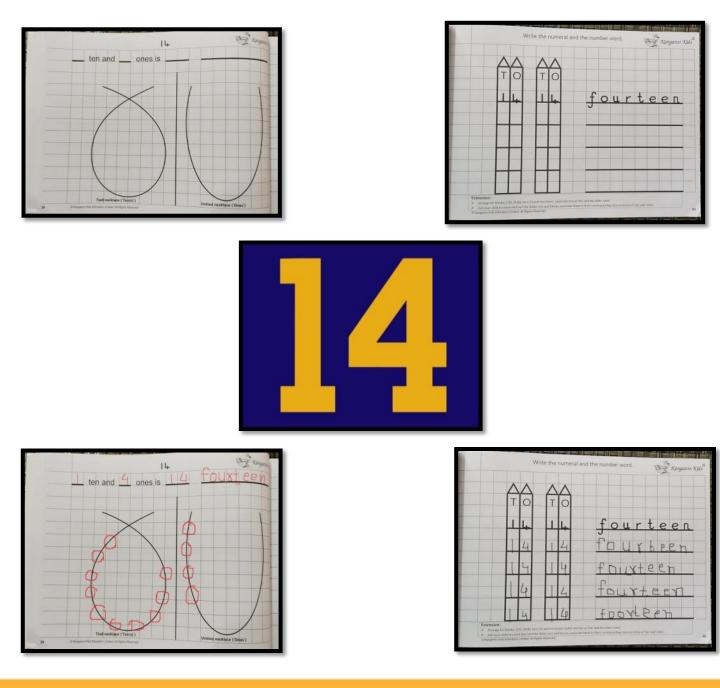
Toddler's Dictionary

North America	Fourteen	Dollar
Mexico	United States of America	Bald Eagle
Halloween	Easter	Christen

Матн

Ordinal Number Names

This week we completed till number word fourteen with the concept of tens and ones. They did a necklace making activity in their number book and they wrote number word fourteen too. The activity was completed during the class time only.



CONCEPT

North America

We are on a virtual trip to around the world and we just finished our tour of Asian countries the last week. Now we have been visiting North America. First, we visited Mexico. We learnt about their culture, their physical features and landmarks. After Mexico we went to the USA. There, we celebrated two most important festivals Halloween and Easter. We made jack o lanterns and easter eggs. Videos related to all the concepts were shown to the students. We also used a PowerPoint presentation to make it more interesting and informative. It was nice to explore a new continent and its cultures.



Jack-O-Lantern























































Easter Egg Activity













































Glimpses of the Carnival










































































हिन्दी


तीन अक्षर वाले शब्द

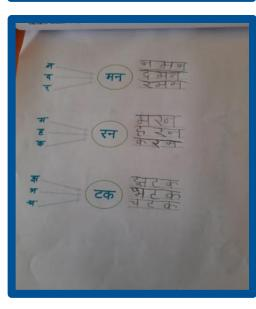
शिक्षिका द्वारा विद्यार्थियों को इस सप्ताह कक्षा में तीन अक्षर वाले शब्दों का परिचय दिया गया | जिसके अन्तर्गत दो अक्षर में एक अक्षर को जोडकर तीन अक्षर वाले शब्द जैसे ल+हर = लहर एैसे कई शब्दों की जानकारी दी गई एवम् विद्यार्थियों ने शब्दों का लिखित व मौखिक अभ्यास किया |














































Thank you

Parents are most cordially invited to share their talents among students. Kindly contact the Coordinator for the same.

Contact: Kamran Khavra 9879600030